BACK COVER - K Student Book

**ABOUT** THE AUTHOR AND ILLUSTRATOR

**Jane Pinsker** has taught extensively in both private and public schools in outback Queensland as well as in Sydney and London. She has taught children from preschool to Year 6, with her passion being the early years.

**Stephen Michael King** is a well-known children's illustrator and writer. Five of the books he has illustrated have been shortlisted for Children's Book Council of Australia awards. He has been published in 13 languages.



Each Targeting Handwriting Student Book features a colourful back cover reference guide.

## ORDER FORM NSW TARGETING HANDWRITING

NSW TARGETING HANDWRITING STUDENT BOOKS			RRP	QTY	
9781742152813	Preschool	Targeting Handwriting Preschool Student Book	\$10.95		
9781740202954	Year K	NSW Targeting Handwriting Student Book	\$16.95		
9781740202978	Year 1	NSW Targeting Handwriting Student Book	\$16.95		
9781740202992	Year 2	NSW Targeting Handwriting Student Book	\$16.95		
9781877085383	Year 3	NSW Targeting Handwriting Student Book	\$16.95		
9781877085390	Year 4	NSW Targeting Handwriting Student Book	\$16.95		
9781877085406	Year 5	NSW Targeting Handwriting Student Book	\$16.95		
9781877085413	Year 6	NSW Targeting Handwriting Student Book	\$16.95		
NSW TARGETING HANDWRITING STUDENT GUIDES					
9781740202961	Year K	NSW Targeting Handwriting Teacher Resource Book	\$44.95		
9781740202985	Year 1	NSW Targeting Handwriting Teacher Resource Book	\$44.95		
9781740203005	Year 2	NSW Targeting Handwriting Teacher Resource Book	\$44.95		
9781877085420	Years 3-6	NSW Targeting Handwriting Teacher Resource Book	\$44.95		

NAME	OI	RDER NO
SCHOOL NAME		
ADDRESS		
		POSTCODE
		EMAIL

Your local bookseller/representative is:

PASCAL Press
PASCAL ABN: 27 003 848 628
PRESS P.O. Box 250, Glebe, NSW 2037

Phone: 02 8585 4020 Fax: 02 8585 4001 Email: contact@pascalpress.com.au
Web: www.pascalpress.com.au


You are missing out on the fun if you are not using:

NSW Foundation Style

## TARGETING

# HANDWRITING

By Jane Pinsker, Tricia Dearborn and Stephen Michael King













students enjoy using!




The best-selling handwriting series that







## TARGETING HANDWRITING NSW FOUNDATION STYLE



PAGE 13 - K Student Book

By Jane Pinsker, Tricia Dearborn and Stephen Michael King

Targeting Handwriting is the best-selling Foundation handwriting program for Years K-6. There are student books for each primary school year and four accompanying Teacher Resource Books. Targeting **Handwriting** gives you everything you need to achieve successful handwriting outcomes. The series:

- introduces each new skill sequentially
- is very clearly structured, with a useful and sensible sequence
- has over 100 worksheets for extra practice of each letter
- gives space, wherever possible, for students to copy words underneath models, so left-handers aren't disadvantaged
- provides assessment pages to help teachers assess specific handwriting skills, plus many opportunities for student
- includes a troubleshooting chart to help you identify handwriting difficulties
- has direct links to the NSW syllabus with indicators checklists.



## TEACHER RESOURCE BOOKS

Years K - 6

## What makes this series different from all the others?

The Targeting Handwriting series is the only Foundation handwriting program that supports teachers with a resource book for each year in Lower Primary. Years 3-6 are combined into one Teacher Resource Book





Each teacher resource book also contains a bonus **Using Computers** section, fully linked to the Writing outcomes. This section features task cards for students, keyboard and posture diagrams, and easy-to-use computer skills teaching notes.

## The Teacher Resource Books!

#### FINE MOTOR SKILLS PROGRAM: WEEK 4 abrds qhijklmnoparetuvwxyzabcdefqhi Day One Day Two Day Three Day Four practice activities . Have students roll a marble 1. Make some base board race 1. Playdough names, Provide cream lids with slits cut in them and card strips for finger along a variety of tracks drawn on card strips. Cover with contact paper or laminate. Have students students with a name car showing starting points and directional arrows. Have them make the letters in their name using playdough on a work mat. drive toy cars along the 2. Have students clip pegs around the top of an ice 2. Have students fold and cut paper towels to make doilies, and dip corners cream container, using thumb and index finge Ask them to try it with both hands. regular and irregular cardboard shapes. Ask 2. Rainbow names. Provide students with a name card they can use to trace their name using five different coloured crayons. Include 3. Attach three pieces of very students to use thumb tacks to secure the shapes Have students use plastic tweezers to pick up chick peas from a container and share equally between first two, then three, then four egg carton cups. (Start with 12 chick peas.) card or a chair leg. Have students try to plait the onto styrofoam boards to make pictures. (The lids o broccoli boxes work well. arrows showing directions a starting point on each letter. . Sewing cards — either fold coloured paper to commercially made or made from thick card. make fans 4. Ask students to use thumb and index fingers only to 'flick' a variety of object, eg felt-tip pens, pencils, pegs, counters, into an ice-4. Have students 'post' block: a piece of acetate (overhead ojector transparency sheet students out well to keep them from flicking object into each other.)

The Kindergarten Teacher Resource Book has an 8 week day-by-day Fine Motor Skills program.



## **STUDENT BOOKS** Years K - 6

#### KINDERGARTEN STUDENT BOOK

These fun books have well-designed pages for the beginning writer, plus:

- pre-writing patterning exercises to help practise the basic movements in letter formation and assist fine motor skills
- · each letter has two pages of tracing and tracking exercises. A seahorse character shows positioning of letters within lines.
- the letters are also cleverly featured within illustrations as a memory aid for students.

#### YEAR 1 STUDENT BOOK

Continues to give students two pages of tracing, tracking and independent writing exercises for each letter plus

- lower- and upper-case letters
- punctuation
- numerals 1-10
- simple sentences

#### **YEAR 2 STUDENT BOOK**

Contains all the features of K and Year 1 plus:

- tracing and copying sentences and words commonly found in Year 2 spelling lists
- numerals
- number words and punctuation integrated into sentences
- · more emphasis on practice.

#### **YEAR 3 STUDENT BOOK**

Focus is on teaching the basic joins. Includes:

- diagonal, drop-in and horizontal joins
- letters that don't join
- letters with exits and entries for the transitional stage between printing and cursive
- · tracking exercises to introduce exits, entries and joins.

#### **YEAR 4 STUDENT BOOK**

Consolidates joining skills, plus:

- teaching of trickier joins like joining to s, horizontal joins to e and joined ft
- · students assess their own letter size, spacing and slope.

#### YEAR 5 STUDENT BOOK


Focuses on fluency and legibility, plus:

- sections on speed loops
- · teaching pages featuring two sets of copying lines for reinforcement
- practical techniques to help students check their letter spacing, word spacing and slope
- practice of common letter clusters and high frequency words
- a presentation skills section with material on flourished capitals, headings and borders.

#### **YEAR 6 STUDENT BOOK**

Focuses on developing students' own styles, while emphasising fluency and legibility. Includes:

- some useful alternative letter shapes and joins
- 'mature' real world applications, e.g. developing a signature and tips for notetaking
- teaching pages with two sets of copying lines, for reinforcement and extra practice
- a section on calligraphy.



### STUDENT BOOKS

NSW Targeting Student Books Kindergarten / Year 6















